# CHESTER SQUARE





# · CHESTER SQUARE ·

Whether you are looking for the perfect floor for your home or commercial interior, our Chester Square luxury vinyl flooring collection offers a solution for all areas.

The two incredibly distinctive ranges have been designed to provide style and practicality that every home deserves. A fantastic, affordable alternative to real hardwood flooring, Chester Square has an embossed finish emulating the natural texture and grain of real wood. Practical too, thanks to a double coated protective top layer resulting in flooring that delivers on both design and performance.

This brochure will guide you through the Chester Square luxury vinyl tile (LVT) collection, helping to inform your design and selection process. From inspirational photography and designer floor layouts through to key maintenance information, we are with you every step of the way.







BEAUTIFULLY DESIGNED FLOORS IMAGINED



















































# CREATE YOUR DREAM HOME

Our Chester Square flooring has been designed to perfectly suit your interior. A collection of 12 luxurious and eye-catching designs, available in classical and parquet styles



Classical planks offer a calm and spaciousness to any room. but equally hold their own in large spaces. Designed to impart a chic yet traditional look.

An age old laying method, herringbone patterns created with parquet are endless and gives your home a classic, luxurious look.

Our colours are inspired by nature and will create the perfect ambience to any room. Light colours will give your room a sense of openness. Brown colours will have a very natural and rustic feel, while timeless grey tones will keep your interior peaceful and cool.



# OVERVIEW



# SPECIFICATION

### **Application**



**Packaging** 

Type



Code

Wood

Wood



Size (mm)

2 x 180 x 1200

2 x 101.6 x 457.2



Wear Layer

0.3mm

0.3mm







Carton





**Benefits** 

### **Eco-friendly Product**

- FloorScore® and DIBt certified for low VOCs.
- Phthalate Free(DEHP, DBP, BBP, DINP, DIDP, DNOP) & Heavy Metal Free(Cd, Pb, Hg, Cr6+).
- · Made from safer, stronger raw materials.



### **Excellence in Design**

- 24 options available in natural and modern color palette.
- · High-resolution imaging and patterns for realistic wood visuals.



### **Durable Technology**

- PUR double coating improves resistance to scratches and stains.
- · Quality assured by warranties.














### 22pcs/carton 4.752m<sup>2</sup> 108pcs/carton 5.017m<sup>2</sup>

**Packing** 

### Structure

Classical

Parquet



**PUR Surface Treatment** Wear Layer Printed Layer Base Layer Balance Layer

### **Technical Data**

Technical Data				
Characteristic	Standard	Unit	Results	
Type of Flooring	EN ISO 10582	PVC Heterogeneous		
Classification	EN ISO 10874		Class 23/31	
Weight	EN ISO 23997	kg/sqm	3.9	
Size	EN ISO 24342	mm	180 x 1200 101.6 x 457.2	
Straightness & Squareness	EN ISO 24342	%/mm	≤0.15%/≤0.35mm	
Overall Thickness	EN ISO 24346	mm 2.0		
Wear Layer Thickness	EN ISO 24340	mm	mm 0.3	
Wear Resistance	EN 660-2		T	
Residual Indentation	EN ISO 24343-1	mm	≤ 0.1	
Dimensional Stability	EN ISO 23999	%	< 0.10	
Curling	EN ISO 23999	mm	≤ 2	
Light Fastness	EN ISO 105-B02	mm	≥ 6	
Furniture Leg Resistance	EN ISO 16581	No Crack, No Damage		
Castor Chair Resistance	EN ISO 4918	No Change		
Burning Characteristic	EN 13501-1	Blf-s1		
Stain Resistance	EN ISO 26987	No Change PUR Surface Treatment		
Slip Resistance	EN 13893	Class DS		
Slip Restraint	DIN 51130		R10	
Acoustic Insulation	EN ISO 717-2	dB	3	
Electrostatic Performance	EN 1815	kV	< 2	
Thermal Resistance	EN ISO 12667	m2.K/W	0.0042	
Underfloor Heating		Su		
Formaldehyde Group	EN 14041:2004/AC:2006	EN 14041:2004/AC:2006 E1		
CE Marking	EN 14041:2004/AC:2006	DOP N° 19EDB-DOP-03		
TVOC After 28 Days	ISO 16000	A+ (Eurofins 392-201800200803_E_EN)		
REACH	N° SVHC	SGS AYAA18-62889		

15 Years residential guarantee against manufacturing defects and wear\*

<sup>\*</sup> Warranty is valid only when installed in accordance with Floors by Lewis Abbott Installation & Maintenance guide.































# WHY CHESTER SQUARE?

There's nothing more inviting than a beautiful floor. Sophisicated and elegant, yet made to withstand the rigours of real life. Created for busy lifestyles, easy flooring, easy cleaning.



# Water Resistant

(\)

# Scratch & Stain Resistant

For rooms that are subject to moisture and splashes, water-resistance is assured. Perfect for kitchens and bathrooms. Cleaning has never been so easy.

Thanks to it's unique double pu top layer, it gives your floor lasting protection against wear and tear from falling objects, furniture marks, high heels, and more.



## Warranty



# Underfloor Heating

Our Chester Square flooring comes with a 15 year residential warranty. Durability for many years guaranteed.

Chester Square LVT and underfloor heating go perfectly together.



# Comfortable underfoot

Cosy, natural, warm and comfortable underfoot.



# Sound reducing

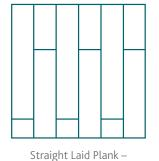
Silent too, LVT has great sound absorbing qualities making it one of the quietest flooring around.



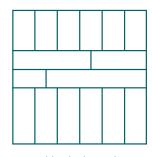
# DESIGN FLOORS

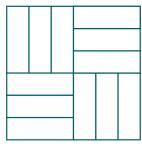


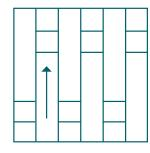
Create a truly unique floor design with our classical and parquet styles.



Random.







Double plank tramline.

Woodblock Parquet.

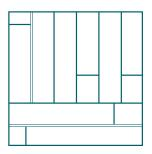
Plank weave – full planks with square cut pieces running at 90°.



Herringbone design with full length planks.



Herringbone design (typically third length planks).



Straight laid plank with tramline strip perimeter.



# FLOORCARE

Taking care of your new floor couldn't be easier. Simply follow these guidelines to keep it looking new for longer.



- Your new flooring is ready to be used and doesn't need any special surface treatment.
- Remove any debris or grit regularly using a brush or vacuum cleaner.
- Clean your floor with warm water and a vinyl floor cleaning detergent using a microfibre floor mop.
- Wipe the floor with a dry cloth until no moisture is visible on the floor.
- Use entrance mats at doorways to prevent debris and dirt coming into contact with your floor.
- Use felt pad on furniture legs to protect your floor.
- Keep pets claws trimmed to avoid fine scratches.

